Angel Eye How-to Guide

1. Cut off glue on pegs



2. Lever off back ring



3. Cut slots so cable can come straight back instead of down

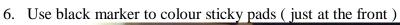



4. Back plate back on (no need to glue)



5. Sticky pads to help fix ring (only requires 3 to stick it)

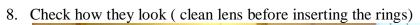






7. Insert flush with inner ring







9. Lights working

